

ASEANA PROPERTIES LIMITED

Corporate Presentation

June 2013

DISCLAIMER

The information contained in this confidential document (the "**Presentation**") has been prepared by Aseana Properties Limited (the "**Company**"). It has not been fully verified and is subject to material updating, revision and further amendment. This Presentation does not constitute or form any part of any offer or invitation or other solicitation or recommendation to purchase any securities. The information contained herein is for discussion purposes only.

While the information contained herein has been prepared in good faith, neither the Company nor any of its shareholders, directors, officers, agents, employees or advisers give, have given or have authority to give, any representations or warranties (express or implied) as to, or in relation to, the accuracy, reliability or completeness of the information in this Presentation, or any revision thereof, or of any other written or oral information made or to be made available to any interested party or its advisers (all such information being referred to as "**Information**") and liability therefore is expressly disclaimed. Accordingly, neither the Company nor any of its shareholders, directors, officers, agents, employees or advisers take any responsibility for, or will accept any liability whether direct or indirect, express or implied, contractual, tortious, statutory or otherwise, in respect of, the accuracy or completeness of the Information or for any of the opinions contained herein or for any errors, omissions, misstatements or for any loss, howsoever arising, from the use of this Presentation.

This Presentation has not been approved by an authorised person in accordance with Section 21 of the Financial Services and Markets Act 2000. As such, this Presentation is being made and distributed in the United Kingdom only to (i) persons having professional experience in matters relating to investments, being investment professionals within the meaning of Article 19(5) of the Financial Services and Markets Act 2000 (Financial Promotion) Order 2005 (the "**Order**"), (ii) high net-worth companies, unincorporated associations and other bodies within the meaning of Article 49 of the Order and (iii) persons to whom it is otherwise lawful to make the Presentation. This Presentation is not to be disclosed to any other person or used for any other purpose. The investment or investment activity to which this presentation relates is available only to such persons and will be engaged in only with such persons. Persons in the United Kingdom who fall outside categories (i) or (ii) above must check that they fall within category (iii). If they do not they should not attend this Presentation. Any other person who receives this Presentation should not rely or act upon it and should return it to the Company immediately. By accepting this Presentation, the recipient represents and warrants that they are a person who falls within the above description of persons entitled to receive the Presentation.

Neither this Presentation nor any copy of it may be distributed, published or reproduced, in whole or in part, by you or any other person for any purpose. Subject to certain exceptions neither this presentation nor any copy of it may be distributed or transmitted in or into the United States of America, Canada, Australia, Japan or the Republic of South Africa or in any other country outside the United Kingdom or the Republic of Ireland where such distribution may lead to a breach of law or regulatory requirements or transmitted, distributed or sent to or by any national, resident or citizen of such countries or to any US person (within the definition of Regulation S made under the US Securities Act 1933 (as amended)). Notwithstanding the foregoing, the Company may distribute this Presentation to US persons, United States residents, corporations or other entities if the Company is satisfied that an applicable exemption applies. Distribution of this document in the United States in the absence of such an applicable exemption may constitute a violation of United States securities law. The distribution of this Presentation in certain jurisdictions may be restricted by law and therefore persons into whose possession this Presentation comes should inform themselves about and observe any such restrictions. Any such distribution could result in a violation of the securities law of any such jurisdiction.

This Presentation is being made on the basis that the recipients keep confidential any information contained herein or otherwise made available, whether orally or in writing, in connection with the Company. This Presentation is confidential and must not be copied, reproduced, published, distributed, disclosed or passed to any other person at any time without the prior written consent of the Company.

Figures used are approximate and have been rounded up or down where appropriate.



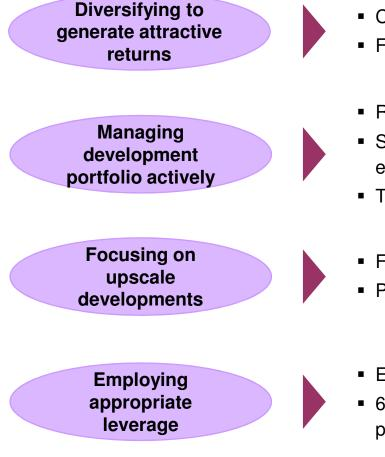
OVERVIEW

Aseana Properties is an upmarket property developer in the emerging markets of Southeast Asia

Admission date	5 April 2007 on London Stock Exchange Main Market
Geographical Focus	Malaysia and Vietnam
Investment Focus	Upscale residential, commercial and mixed developments
Typical Investment Entry	Pre-construction stage. May consider projects under construction and newly completed projects with high capital appreciation potential
Investment Objective	Generate total returns primarily through capital appreciation
Company Structure	Jersey incorporated
Development Manager	Ireka Development Management Sdn. Bhd.



Aseana Properties operates within the parameters of these business principles to maximise returns of each development project



- Current fund allocation (by NAV): 78% Malaysia, 22% Vietnam
- Funds fully allocated to existing projects
- Rigorous hands-on approach: sourcing, developing, marketing
- Seeks to maintain shareholder/management control in development entities
- Typically invests at pre-construction stage for maximum value realisation
- Focuses on upscale residential, commercial and mixed developments
- Prime and high-growth locations
- Employs appropriate debt leverage to enhance overall returns
- 60% to 80% of total development costs, depending on project and prevailing environment



OVERVIEW OF MALAYSIA AND VIETNAM

Malaysia and Vietnam share common characteristics that will continue to drive the growth of real estate in coming years

<u>Malaysia</u>

- 2012 GDP Growth: 5.6%
- Population (2011): 28.86 million
- 65% of population between age 15 -64
- GDP per capita (2011): US\$9,977
- 2012 FDI: US\$9.52 bn
- Established Housing Development Act and Strata Titles Act
- RPGT is exempted for both individuals and corporations if holding period is longer than 5 years
- Removal of FIC approval for all property transactions valued below RM20m
- Mortgages up to 95% of property value, over 40 years
- Introduction of Economic Transformation Programme which aims to create a high income economy by year 2020



<u>Vietnam</u>

- 2012 GDP Growth: 5.03%
- Population (2011): 87.84 million
- 71% of population between age 15 -64
- GDP per capita (2011): US\$1,407
- 2012 FDI: US\$16.30 bn
- Land Law and related regulations enacted in July 2004
- Regulation allowing foreigners with work permit, Viet Keus (overseas Vietnamese) and expats to purchase property
- Mortgages up to 70% of property value, over 15 years
- Preferential home loans of VND30 trillion (US\$1.43 billion) for low income earners
- Recent Government efforts to restructure banking system including setting up of VAMC

Four common characteristics of Malaysia and Vietnam:

- 1. Increasing standard of living and urbanisation driven by a burgeoning young and middle class population
- 2. Pro-active Government role in encouraging private sector participation in real estate development, and promoting land and property ownership
- 3. Improving availability of mortgages to encourage property ownership
- 4. Favoured FDI destination driving demand for commercial properties



Source: World Bank Group, IMF, GSO Vietnam, MITI, Company research



Tiffani by i-ZEN, Kuala Lumpur


399 units of luxury condominium within two 28-storey blocks and a 36-storey block

Expected GDV: US\$124 million

Effective ownership structure: 100% ASPL Status:

- Construction completed August 2009
- 96% sold (Q4 2012: 96%), targeted 100% sales by end 2015

At 31 March 2013: NAV: US\$9.20 million; RNAV: US\$9.20 million Outstanding Debt: Nil



1 Mont' Kiara by i-ZEN, Kuala Lumpur

Office tower, office suites and retail mall GDV: US\$166 million Effective ownership structure: 100% ASPL Status: - Construction completed November 2010

- 100% sold (Q4 2012: 100%)
- Final payment of approx. US\$0.8 million subject to issuance of strata titles expected by end Q2 2013

At 31 March 2013: NAV: US\$4.95 million; RNAV: US\$4.95 million Outstanding Debt: Nil





Sandakan Harbour Square, Sandakan, Sabah

Urban redevelopment in the "Nature City" of Sandakan 129 retail lots, retail mall and 299-room hotel **Expected GDV:** US\$170 million **Effective ownership structure:** 100% ASPL **Status:**

- Retail lots: Construction completed, 100% sold
- Harbour Mall Sandakan ("HMS") and Four Points by Sheraton Sandakan Hotel ("FPSS") opened for business in July 2012 and May 2012 respectively
- HMS occupancy: 42% ; FPSS occupancy: 26% , ADR: RM200 (both as at 31 May 2013)
- Planned sale by year 2015

At 31 March 2013: NAV: US\$20.04 million; RNAV: US\$32.02 million Outstanding Debt: US\$78.84 million under the Medium Term Notes Programme ("MTN")



SENI Mont' Kiara, Kuala Lumpur

605 units of luxury condominiums within two 12-storey and two 40-storey blocks

Expected GDV: US\$490 million

Effective ownership structure: 100% ASPL Status:

- Construction completed in April 2011 (Phase 1) and October 2011 (Phase 2)
- 79% sold (Q4 2012: 78%)
- Targeted sales: 95% by end of Q4 2013

At 31 March 2013 : NAV: US\$75.87 million; RNAV:US\$86.45 million

Outstanding Debt: US\$6.85 million





Kuala Lumpur Sentral Project, Kuala Lumpur

Two office towers and business class hotel **Expected GDV:** US\$256 million **Effective ownership structure:** 40% ASPL, 60% MRCB

Status:

- 100% sold (Q4 2012: 100%)
- Construction completed in December 2012

At 31 March 2013: NAV: US\$0.83 million; **RNAV:** US\$6.67 million **Outstanding Debt:** US\$177.8 million (*not consolidated in Aseana financial results due to associated company status*)



Aloft Kuala Lumpur Sentral hotel, Kuala Lumpur

482-room business class hotel Expected GDV: US\$132 million Effective ownership structure: 100% ASPL Status:

- Hotel managed by Starwood; opened for business 22 Mar 2013
- Aloft occupancy: 20%; ADR: RM285 as at 31 May 2013
- Planned sale by end of year 2014

At 31 March 2013: NAV: US\$3.24million; RNAV: US\$45.06 million

Outstanding Debt: US\$12.7 million. US\$86.97 million MTN was fully issued in April 2013





The RuMa Hotel and Residences, Kuala Lumpur

200 luxury residences and a 253-room luxury bespoke hotel **Expected GDV:** US\$197 million

Effective ownership structure: 70% ASPL, 30% ICB Status:

- Construction work commenced in February 2013 and sales launched in March 2013
- Off-plan sales for residences; off-plan sales and leaseback for hotel suites
- Sold: 16%; Booked & reserved: 21% as at 13 June 2013
- Completion expected by Q4 2016

At 31 March 2013: NAV: US\$11.12 million; RNAV: US\$11.12 million Outstanding Debt: US\$21.12 million



Seafront resort and residential development, Kota Kinabalu, Sabah

Boutique resort hotel, villas and homes on 80 acres

Expected GDV: US\$170 million

Effective ownership structure:

- Resort hotel and villas 100% ASPL
- Resort homes 80% ASPL, 20% Global Evergroup (Local Developer)

Status:

- The Board has decided to delay the commencement of this project and is looking to dispose the land

At 31 March 2013: NAV: US\$13.00 million; RNAV: US\$17.01 million Outstanding Debt: Nil



ASEANA PROPERTY PORTFOLIO - VIETNAM



International Hi-Tech Healthcare Park, Binh Tan District, Ho Chi Minh City,

37 hectares of commercial and residential development with healthcare theme

Expected GDV: US\$670 million

Effective ownership structure: 66.8% ASPL, 33.2% Hoa Lam Group and associates

Status:

- Phase 1: City International Hospital ("CIH") to be managed by Parkway Holdings Limited
- Construction completed in March 2013 and business commencement expected in Q3 2013
- Successfully disposed 2 plots of Hospital Development Land in June 2013 for US\$7.4 million (US\$230 psm)
- Planned divestment of 49% stake in CIH for US\$15.2 million; remaining stake to be divested by year 2016
- Other parcels of land to be developed or sold on as-is basis

At 31 March 2013: NAV: US\$18.90 million; RNAV: US\$51.75 million

Outstanding Debt: US\$20.63 million to part fund land cost and working capital . US\$27.23 million was drawn down to-date to part fund the development of CIH



ASEANA PROPERTY PORTFOLIO - VIETNAM



Equity Investment in Nam Long, Ho Chi Minh City

Listed equity investment

Expected GDV: N/A

Effective ownership structure: 16.3%

Status:

- Listed on Ho Chi Minh Stock Exchange on 8 April 2013 at VND27,000 per share
- A total decline in fair value of US\$9.5 million was recognised as at 31 December 2012 reflecting share price of VND16,800
- Share price as at 13 June 2013 is VND23,900

At 31 March 2013: NAV: US\$12.58million; RNAV: US\$12.58 million Outstanding Debt: Nil



Waterside Estates, District 9, Ho Chi Minh City

37 villas and 460 units within high-rise apartments **Expected GDV:** US\$100 million

Effective ownership structure: 55% ASPL, 45% Nam Long Status:

- Sales launch for Phase 1 (37 units of villas) targeted for Q4 2013
- Expected completion of construction in 2016

At 31 March 2013: NAV: US\$8.88 million; RNAV: US\$8.88 million Outstanding Debt: Nil. Term loan of US\$5.5 million has been secured for Phase 1 of the project



PERFORMANCE SUMMARY FOR Q1 2013

	Period ended 31 March 2013 (US\$ mil)	Period ended 31 March 2012 (US\$ mil)
Revenue	2.77	7.47
Loss before taxation	(5.63)	(1.80)
Loss after taxation	(6.09)	(1.92)
Total comprehensive income/(expense) for the year	(7.20)	1.34
	Period ended 31 March 2013 (US\$ mil)	Year ended 31 December 2012 (US\$ mil)
Net asset value	176.74	183.58
Net asset value per share ¹	0.834	0.866
Cash and bank equivalents (net of bank overdrafts)	15.85	16.75
Debt-to-equity ratio (%)	87.61	73.41
Net debt-to-equity ratio (%)	79.04	64.19

Notes:

1. NAV per share and RNAV per share as at 31 March 2013 are calculated based on 212,025,000 voting share capital (31 December 2011: 212,525,000 ordinary shares), following its limited share buy-back programme in January 2012.



FINANCIAL HIGHLIGHTS: STATEMENT OF COMPREHENSIVE INCOME (1)

	Year ended 31 December 2012 (US\$ mil)	Year ended 31 December 2011 (US\$ mil)
Revenue ¹	23.73	281.14
Cost of sales	(21.46)	(236.65)
Gross profit / (loss)	2.27	44.49
Operating expenses ²	(15.01)	(10.82)
Operating (loss)/ profit	(12.74)	33.67
Net finance expense ³	(3.89)	(0.54)
Net (loss)/ profit before taxation	(16.63)	33.13
Taxation	(1.80)	(18.99)
(Loss)/ profit for the year ⁴	(18.43)	14.14
Foreign currency translation differences for foreign operations	3.41	(3.37)
Decrease in fair value of available-for-sale investments	(4.83)	-
Total comprehensive (expense)/ income for the year	(19.85)	10.77
Basic and diluted (loss)/ earnings per share (US cents)	(7.94)	7.56
Exchange rate as at 31 December 2012 – US\$1: BM3 0581 (31 Dece	mbor 2011 - US\$1 · BM3 168	86)

Exchange rate as at 31 December 2012 – US\$1: RM3.0581 (31 December 2011 – US\$1: RM3.1686)

Please refer to next page for explanatory notes.



FINANCIAL HIGHLIGHTS: STATEMENT OF COMPREHENSIVE INCOME (2)

Notes:

- 1. Revenue decreased by 92% largely due to a lack of sales of major assets during the year. Revenue for 2012 was mainly attributable to sales of completed units at SENI Mont' Kiara. For 2011, most of the revenue was attributable to completion and handover of SENI Mont' Kiara properties.
- 2. Operating Expenses include the management fees, administrative expenses, marketing fees and the decline in fair value of available-for-sale investments attributable to the impairment loss of Nam Long shares of US\$4.7million.
- 3. The increase in finance expense was mainly due to interest charged on the MTN issued upon commencement of Harbour Mall Sandakan and Four Points by Sheraton Sandakan Hotel in 2012.
- 4. Net loss in 2012 was largely due to pre-opening expenses and operating losses of Four Points by Sheraton Sandakan Hotel and Harbour Mall Sandakan of US\$8.2 million and a decline in the fair value of available-for-sale investment (Nam Long Investment Corporation) of US\$4.7 million.

The Group adopted IFRIC 15 – Agreements for the Construction of Real Estate, which prescribes that revenue be recognised only when the properties are completed and occupancy permits are issued. This resulted in certain costs being recognised ahead of revenue during the year.



FINANCIAL HIGHLIGHTS: STATEMENT OF FINANCIAL POSITION (1)

	Year ended 31 December 2012 (US\$ mil)	Year ended 31 December 2011 (US\$ mil)
Non-current assets ¹	27.53	42.37
Current assets ²	382.14	372.75
TOTAL ASSETS	409.67	415.12
Shareholders' equity	183.58	203.37
Non-controlling interest	13.06	4.28
TOTAL EQUITY	196.64	207.65
Current liabilities ³	89.36	115.85
Non-current liabilities ⁴	123.67	91.62
TOTAL LIABILITIES 5	213.03	207.47
TOTAL EQUITY AND LIABILITIES	409.67	415.12
Net asset value per share (US\$) 6	0.87	0.96
Debt-to-equity ratio (%) 7	73.41	60.69
Net debt-to-equity ratio (%) 8	64.19	34.69

Please refer to next page for explanatory notes.



FINANCIAL HIGHLIGHTS: STATEMENT OF FINANCIAL POSITION (2)

Notes:

- 1. The decrease in non-current assets was largely due to the decline in fair value of available-for-sale investment (Nam Long Investment Corporation) of US\$9.5 million.
- Included in current assets are inventories of US\$350.82 million (31 December 2011: US\$285.00 million) comprising land held for property development, work-in-progress and stocks of completed units (at cost); cash and cash equivalents of US\$16.75 million (31 December 2011: US\$32.61 million) and placement in a money market fund of US\$1.37 million (31 December 2011: US\$21.38 million) which is classified under held-for-trading financial instrument.
- 3. Included in current liabilities are trade and other payables of US\$56.76 million (31 December 2011: US\$74.34 million) as well as loans and borrowings of US\$20.69 million (31 December 2011: US\$37.39 million). The decrease in current liabilities in 2012 includes a redemption of SENI Mont' Kiara project's loan of US\$10.2 million.
- 4. Non-current liabilities has increased by US\$32 million mainly attributable to utilisation of US\$17.4 million term loan for City International Hospital and issuance of approximately US\$5 million MTN for the fit-out cost of Aloft Kuala Lumpur Sentral Hotel.
- 5. Total liabilities include total outstanding debt of US\$144.36 million as of 31 December 2012 (31 December 2011: US\$126.02 million).
- 6. NAV per share is calculated based on 212,025,000 ordinary shares in issue.
- 7. Debt-to-equity ratio = (Total borrowings \div Total equity) x 100%
- 8. Net debt-to-equity ratio = (Total borrowings less Cash and cash equivalent and Held-for-trading Financial Instrument ÷ Total equity) x 100%



SUMMARY OF DEBT

Project Name	Total Debt Limit (US\$ mil)	Unutilised Debt (US\$ mil)	Outstanding as at 31 March 2013 (US\$ mil)	Remarks
SENI Mont' Kiara	6.8	-	6.8	Bridging loan facility to fund the development of the project, repayable via sales proceeds
International Hi-Tech Healthcare Park	20.6	-	20.6	Term loans to part finance land use right premiums and working capital
City International Hospital	43.3	16.1	27.2	8-year syndicated term loan facility of US\$43.3 million secured for the development of City International Hospital, which will be fully drawn down in 2013.
The RuMa Hotel and Residences	37.3	16.2	21.1	Secured US\$21.12 million (RM65.34 million) term loan to part finance the land purchase. Additional loan of US\$16.17 million (RM50 million) has been secured to part finance the development of the project. Loan redemption will be via sales proceeds
Sandakan Harbour Square	78.8	-	78.8	Secured a 10-year guaranteed MTN programme to issue MTN of up to US\$166.0 million (RM515.0 million) to fund two projects -
Aloft Kuala Lumpur Sentral Hotel	87.0	74.3	12.7	Sandakan Harbour Square and Aloft Kuala Lumpur Sentral hotel. The whole of US\$87 million was drawn down on 10 April 2013 for Aloft Kuala Lumpur Sentral Hotel.
Total	273.8	106.6	167.2	

1. Cash and cash equivalents at 31 March 2013 was US\$15.8 million; cash of US\$0.4 million was invested in a money market fund which has been classified under held-for-trading financial instrument.

2. Borrowings were denominated in Malaysian Ringgit, United States Dollars and Vietnamese Dong.

3. Borrowings were secured by charge on land and/or corporate guarantee of Aseana (recourse facilities).

4. Exchange rate as at 31 March 2013 – US\$1: RM3.0931 (31 December 2012 – US\$1: RM3.0581).



VALUATION METHODOLOGY

In addition to the disclosure of NAV under accounting standards, which does not allow for upwards revaluation of partially completed developments, Aseana provides an estimate of the current project valuation through the calculation of Realisable NAV (RNAV) as follows:

RNAV of Company = Cash at Company + (Net Asset Value of Projects OR Market Value of Projects – Assumed Taxes) + Net Other Assets & Liabilities

Aseana has valued each project using the following valuation basis for the RNAV calculation:

prevailing factors as at 31 March 2013 including the economic conditions and market conditions of the Ho Chi Minh Stock Exchange

At Net Asset Value (Cost / Fair Value Basis)	At Market Value (Discounted Cash Flow Method)	At Market Value (Investment / Residual / Comparison Method)
 Tiffani by i-ZEN 1 Mont' Kiara by i-ZEN The RuMa Hotel and Residences Equity Investment in Nam Long Investment Corporation ** Queen's Place Tan Thuan Dong Project Waterside Estates 	 SENI Mont ' Kiara Kuala Lumpur Sentral Office Towers and Hotel 	 Sandakan Harbour Square Kota Kinabalu seafront resort and residences International Hi-Tech Healthcare Park Aloft Kuala Lumpur Sentral Hotel
** Fair value determined with reference to	Note: Please	see Appendix for explanation of Valuation Methodology



NET ASSET VALUE AND REALISABLE NET ASSET VALUE DETAILS (1)

Projects	Project NAV as at 31 March 2013 US\$' mil	Project RNAV as at 31 March 2013 US\$' mil
Malaysian projects:		
Tiffani by i-ZEN	9.20	9.20 ¹
1 Mont' Kiara by i-ZEN	4.95	4.95 ¹
Sandakan Harbour Square	20.04	32.02 ³
SENI Mont' Kiara	75.87	86.45 ²
KL Sentral Office Towers & Hotel	0.83	6.67 ²
Aloft Kuala Lumpur Sentral Hotel	3.24	45.06 ³
The RuMa Hotel and Residences	11.12	11.12 ¹
Kota Kinabalu seafront resort & residences	13.00	17.01 ³
Vietnamese projects		
International Hi-Tech Healthcare Park	18.90	51.75 ³
Equity investment in Nam Long	12.58	12.584
Waterside Estates	8.88	8.88 ¹
Others	0.19	0.19 ⁵
Total Project NAV/RNAV, c/f	178.80	285.88

Please refer to next page for continuation and explanatory notes.



Note: Please see Appendix for explanation of Valuation Methodology

NET ASSET VALUE AND REALISABLE NET ASSET VALUE DETAILS (2)

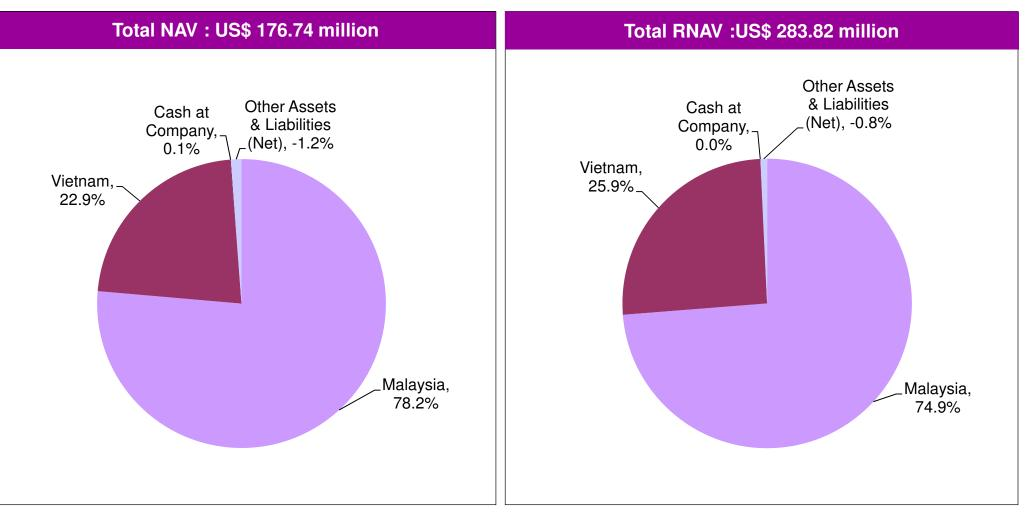
Projects	Project NAV as at 31 March 2013 US\$' mil	Project RNAV as at 31 March 2013 US\$' mil
Total Project NAV/RNAV, b/f	178.80	285.88
Cash and cash equivalents 6	0.09	0.09
Other assets and liabilities	(2.15)	(2.15)
TOTAL NAV/RNAV	176.74	283.82
NAV/RNAV per share (US\$)	0.834	1.339
NAV/RNAV per share as at 31 December 2012	Project NAV	Project RNAV
NAV/RNAV per share (US\$)	0.866	1.155

Notes:

- 1 Projects carried at cost.
- 2 Market value based on the valuation prepared on discounted cash flows by international independent valuers as at 31 December 2012, which excludes any taxes; whether corporate, personal, real property or otherwise, that are payable. These market values are further adjusted for assumed taxes by the Manager.
- 3. Market values based on residual/comparison/investment method of land/property value by international independent valuers.
- 4. Fair value determined with reference to prevailing factors as at 31 March 2013 including the economic conditions and market conditions of the Ho Chi Minh Stock Exchange.
- 5. Projects which have been exited.
- 6. Relating to cash and cash equivalents solely at Aseana company level.



NET ASSET VALUE AND REALISABLE NET ASSET VALUE BREAKDOWN As at 31 March 2013



Note: Please see Appendix for explanation of Valuation Methodology



FY2013 OUTLOOK

2013 see the completion of two projects and commencement of two projects in Aseana's portfolio

Construction Completion

- KL Sentral Office & Hotel Development, Malaysia (Q1 2013); and
- City International Hospital, Vietnam (Q1 2013)

Construction and Sales Commencement

- The RuMa Hotel and Residences, Malaysia (Q1 2013); and
- Waterside Estates, Vietnam (Phase 1: Villas in Q4 2013)
- Commencement of Operating Assets
 - Aloft Kuala Lumpur Sentral Hotel, Kuala Lumpur (March 2013); and
 - City International Hospital, Vietnam (July 2013)
- Ongoing sales of SENI Mont' Kiara, Tiffani by i-ZEN and RuMa Hotel & Residences
- Focus on realisation of completed operating assets and divestment of undeveloped lands



APPENDICES



THE COMPANY STRUCTURE

Company Structure	Jersey incorporated, London Listed	
Shares Issued	212,525,000 Ordinary Shares	Equity Investors
Shares Held in Treasury	500,000	
Voting Share Capital	212,025,000	
Tax Structure	Tax resident of Jersey and is subject to a tax rate of 0%, project companies are tax residents in Malaysia and Vietnam	Independent Non- Executive Board
Governance	Independent non-executive Board of Directors, Experienced Investment Committee	Investment Committee
Leverage	60% to 80% of total development costs	
Term of Company	7 years, continuation vote after 7 years	Aseana Properties Management Ireka
Manager	Ireka Development Management Sdn. Bhd.	(Jersey incorporated)
Financial Adviser	Murphy Richards Capital LLP	
Corporate Broker	N+1 Singer	
Auditor	KPMG Audit Plc	
Management Fees	2% of NAV per annum, payable quarterly	
Performance Fees	20% of excess over 10% hurdle rate, with high watermark, payable on realisation	<u> SPV 1 SPV 2 SPV 3 </u>



VALUATION METHODOLOGY

The Realisable Net Asset Value of the Company as at 31 March 2013 has been computed by the Company based on the Company's management accounts for the period ended 31 March 2013 and the Market Values of the property portfolio as at 31 March 2013 and 31 December 2012. The market value of the property portfolio is determined on a discounted cash flow basis, comparison method, residual method or investment method on land or properties values by an independent firm of valuers. The market values, excluded any taxes; whether corporate, personal, real property or otherwise, that are payable.

The valuations by independent firm of valuers have been performed in accordance with the International Valuation Standards ("IVS") or in accordance with the Royal Institution of Chartered Surveyor Guidelines ("RICS").

In arriving at the Realisable Net Asset Value of Aseana, the Company have made assumptions on potential taxes deductible from Market Values, where applicable. These may include corporate income tax, real property gains tax or any transactional taxes, where applicable.



OUR COMPETITIVE STRENGTHS

Aseana Properties and the Development Manager are well positioned to harness development opportunities in Malaysia and Vietnam

THE COMPANY An attractive property portfolio

- Four projects at different stages of development and a listed equity investment
- Seven projects completed since admission
- Three operating projects



THE DEVELOPMENT MANAGER

Backed by sound track record of project delivery

- Proven track record in property development and investment
- Ability to form successful strategic partnerships with reputable and well established companies
- Existing 'on-the-ground' relationships and experience facilitate project management





THE DEVELOPMENT MANAGER

Ireka Development Management is the exclusive development manager of Aseana Properties and a wholly-owned subsidiary of Ireka Corporation Berhad



- Established in January 1967
- Listed on Malaysian Bourse in 1993
- Revenue for year ended 31 March 2012 of RM430 million (~ US\$135 million)

INFRASTRUCTURE

- Played a major role in Malaysia's most notable infrastructure projects such as Kuala Lumpur International Airport Runway 1 and Utility works, Malaysia North-South Highway, Kuala Lumpur Middle Ring Road II
- Other projects include: The Westin, Putrajaya government offices, AIG Head Office, OCBC Head Office and DiGi (Telenor Group) Corporate Office



REAL ESTATE

- Created *i-ZEN* brand of properties to offer a distinct and unique lifestyle to meet the needs of discerning, contemporary property buyers
- Completed and sold over 2,000 units of luxury residences in Malaysia
- Successfully developed and completed a number of high profile development projects in Malaysia including The Westin Kuala Lumpur (sold at record price) and an integrated development comprising retail, offices and residences in Mont' Kiara





TECHNOLOGIES

- Provision of a comprehensive range of IT services
- Strategic alliances with world's leading IT providers
- Co-location Data Center services
- Service driven by a team of dedicated professionals



ASPL is governed by a strong and experienced independent Board of Directors



Mohammed Azlan Hashim was appointed as Chairman (Non-Executive) of Aseana Properties in March 2007. Currently, Azlan is also Non-Executive Chairman of Parkway Pantai Limited, Asiasons Capital Limited and Chaswood Resources Holdings Ltd, which are companies based in Singapore. He is also a Non-Executive Director of Acibadem Saglik Hizmetleri Ve Ticaret A.S., a company listed on the Istanbul Stock Exchange.

In Malaysia, Azlan serves as Chairman of several public entities, listed on Bursa Malaysia Securities Berhad, including D&O Green Technologies Berhad and SILK Holdings Berhad and director of Scomi Group Bhd.

He has extensive experience working in the corporate sector including financial services and investments. Among others, he has served as Chief Executive, Bumiputra Merchant Bankers Berhad, Group Managing Director, Amanah Capital Malaysia Berhad and Executive Chairman, Bursa Malaysia Berhad Group.

MOHAMMAD AZLAN HASHIM NON EXECUTIVE CHAIRMAN

Azlan also serves as a Board Member of various government related organisations including Khazanah Nasional Berhad, Labuan Financial Services Authority and is a member of Employees Provident Fund and the Government Retirement Fund Inc. Investment Panels.

Azlan holds a Bachelor of Economics from Monash University, Melbourne and qualified as a Chartered Accountant in 1981. He is a Fellow Member of the Institute of Chartered Accountants, Australia, Member of the Malaysian Institute of Accountants, Fellow Member of the Malaysian Institute of Directors, Fellow Member of the Institute of Chartered Secretaries and Administrators and Hon. Member of the Institute of Internal Auditors, Malaysia.

Christopher Henry Lovell was appointed as Director (Non-Executive) of Aseana Properties in March 2007. He was a partner in Theodore Goddard between 1983 and 1993 before setting up his own legal practice in Jersey. In 2000, he was one of the founding principals of Channel House Trustees Limited, a Jersey regulated trust company, which was acquired by Capita Group plc in 2005, when he became a director of Capita's Jersey regulated trust company until his retirement from Capita in 2010.

Christopher was a director of BFS Equity Income & Bond plc between 1998 and 2004, BFS Managed Properties plc between 2001 and 2005 and Yatra Capital Limited between 2005 and 2010. His current non-executive directorships include Public Service Properties Investments Limited and a number of EMAC Illyrian property funds listed on the Channel Islands Stock Exchange.

Christopher holds an L.L.B. (Hons) degree from the London School of Economics and is a member of the Law Society of England & Wales.





CHRISTOPHER HENRY LOVELL NON EXECUTIVE DIRECTOR

ASPL is governed by a strong and experienced independent Board of Directors



David Harris was appointed as Director (Non-Executive) of Aseana Properties in March 2007. David is currently Chief Executive of InvaTrust Consultancy Ltd, a company that specialises in the provision of investment marketing services to the Financial Services Industry in both the UK and Europe. He was formerly Managing Director of Chantrey Financial Management Ltd, a successful investment and fund management company linked to Chartered Accountants, Chantrey Vellacott. Additionally, he also served as Director of the Association of Investment Companies overseeing marketing and technical training.

He is currently a non-executive director of a number of quoted companies in the UK including Character Group plc, Small Companies Dividend Trust plc, F&C Managed Portfolio Trust plc, Manchester & London Investment Trust plc and Core VCT V plc. He writes regularly for both the national and trade press and appears regularly on TV and Radio as an investment commentator. He is a previous winner of the award "Best Investment Adviser" in the UK.

DAVID HARRIS NON EXECUTIVE DIRECTOR

Ismail Shahudin was appointed as Director (Non-Executive) of Aseana Properties in March 2007. Ismail is chairman of Maybank Islamic Berhad, Opus Group Berhad and also serves as Independent Non-Executive board member of several Malaysia public listed entities, among others, Malayan Banking Berhad which is Malaysia's largest bank, Nadayu Properties Berhad, EP Manufacturing Berhad, UEM Group Berhad which is a non-listed wholly-owned subsidiary of Khazanah Nasional Berhad, one of the Malaysia government's investment arms. He is also a Non-Independent Non-Executive Director of Opus International Consultants Limited, a company listed on the New Zealand Stock Exchange and a director of MCB Bank Limited, Pakistan, a company listed on the Karachi Stock Exchange.

Ismail started his career in ESSO Malaysia in 1974 before joining Citibank Malaysia in 1979. He was subsequently posted to Citibank's headquarters in New York in 1984, returning to Malaysia in 1986 as the Vice President & Group Head of Public Sector and Financial Institutions Group. Subsequently, he served as the Deputy General Manager for the then United Asian Bank Berhad before joining Maybank in 1992 in which he had spent 10 years. Ismail subsequently assumed the position of Group CEO of MMC Corporation Berhad in 2002.

Ismail holds a bachelor of Economics (Hons) degree from University of Malaya.



ISMAIL BIN SHAHUDIN NON EXECUTIVE DIRECTOR



ASPL is governed by a strong and experienced independent Board of Directors



JOHN LYNTON JONES NON EXECUTIVE DIRECTOR

John Lynton Jones was appointed as Director (Non-Executive) of Aseana Properties in March 2007. Lynton is chairman of Bourse Consult, a consultancy that advises clients on initiatives relating to exchange trading, regulation, clearing and settlement. He has an extensive background as a chief executive of several exchanges in London, including the International Petroleum Exchange, the OM London Exchange and Nasdaq International (whose operations he set up in Europe in the late 1980s). He was chairman of the Morgan Stanley/OMX joint venture Jiway in 2000 and 2001.

He spent the first 15 years of his career in the British Diplomatic Service where he became private secretary to a minister of state and Financial Services Attaché at the British Embassy in Paris.

He has been a board member of London's Futures and Options Association, of the London Clearing House and of Kenetics Group Limited. He was the founding chairman of the Dubai International Financial Exchange (now known as Nasdaq Dubai) from 2003 until 2006. He is an advisor to the City of London Corporation and a Fellow of the Chartered Institute for Securities and Investments. He serves on the board of and is a Trustee of the Horniman Museum in London. He studied at the University of Wales, Aberystwyth, where he took a first class honours in International Politics.

Gerald Ong was appointed as Director (Non-Executive) of Aseana Properties in September 2009. Gerald is Chief Executive Officer of PrimePartners Corporate Finance Group, has over 20 years of corporate finance related experience at various financial institutions providing a wide variety of services from advisory, M&A activities and fund raising exercises incorporating various structures such as equity, equity-linked and derivative-enhanced issues. He was appointed a Director of Metro Holdings Limited listed on the Singapore Exchange Securities Trading Limited in June 2007.

Gerald has been granted the Financial Industry Certified Professional status and is an alumnus of the National University of Singapore, University of British Columbia and Harvard Business School.



GERALD ONG CHONG KENG NON-EXECUTIVE DIRECTOR



THE MANAGEMENT TEAM

The Manager of Aseana Properties is led by a team of personnel with hands-on property development and sound professional experience

Voon Hon, Lai

CEO/President of Ireka Development Management Sdn. Bhd. ("IDM") and Executive Director of Ireka Corporation Berhad ("ICB"). An architect by profession, practiced in London, Hong Kong and Malaysia prior to joining Ireka Group. A registered Professional Architect with the Board of Architects, Malaysia. Graduated from University College London, with a BSc (Hons) Degree in Architecture in 1987 and Post-graduate Diploma in Architecture (Dip-Arch) in 1989 and Ashridge Management College in 1993 with an MBA (Distinction).

Monica V.H. Lai

CFO of IDM and Executive Director of ICB. Practiced as an accountant for Ernst & Young and KPMG in London and Hong Kong respectively prior to joining Ireka Group. Fellow member of the Institute of Chartered Accountants, England and Wales, the Malaysian Institute of Accountants and the Malaysian Institute of Taxation. Graduated from City University, London, with a BSc (Hons) Degree in Accountancy & Economics.

Chun Chong, Beh

COO of IDM. A Civil Engineer by profession, he was involved in the construction and project management of some high profile projects such as Kuala Lumpur International Airport, the Empire Hotel of Brunei Darussalam and Kiaraville luxury condominiums. He graduated from Universiti Teknologi Malaysia with Bachelor of Civil Engineering Degree (Hons) in 1994 and is a member of Board of Engineers, Malaysia.

Chee Kian, Chan

CIO of IDM. Was previously a management and strategy consultant with Accenture in Singapore, Bangkok and Kuala Lumpur where he advised a broad range of clients including large multi-national companies, Government linked agencies and local enterprises throughout Asia Pacific on strategic and operational issues. He graduated from University of Bristol, England with First Class Honours in Civil Engineering.



THE MANAGEMENT TEAM

The Manager of Aseana Properties is led by a team of personnel with hands-on property development and sound professional experience

Leonard Yee

CEO of Ireka iCapital Sdn Bhd and i-Tech Network Solutions Sdn Bhd. Worked as a Surety and Financial Lines Underwriter with American International Group, Inc in London and New York before returning to Malaysia. Was previously an Executive Director of a local construction company and a Managing Director of an equities research firm before joining Ireka. Graduated from University of Kingston, Kingston-Upon-Thames, England with a Bachelor of Arts (Hons) Degree in Industrial Social Sciences.

David Yip

Country Head and Senior Vice President, Finance in Vietnam. Prior to joining Ireka, David Yip held senior position in a public-listed property development company. He has vast experience in project financing, property management and property investment within the real estate industry. David is a member of the Association of Chartered Certified Accountants (ACCA)



OUR PARTNERS



Malaysian Resources Corporation Berhad ("MRCB") is one of Malaysia's leading, Government-linked construction and property development company. MRCB has four core businesses: Property Development, Engineering & Construction, Infrastructure & Concessions and Building Services. MRCB is the owner and developer of the entire Kuala Lumpur Sentral Development, having won a concession to develop a railway and transportation hub from the Government in 1994, in exchange for land and development rights around the hub.



Nam Long Investment Corporation ("Nam Long") is the leading private Vietnamese real estate developer and a recognized industry leader in township development. Established in 1992, Nam Long has over 20 years of experience in land banking and real estate development and is one of the first private real estate companies in Vietnam. Nam Long projects are located in Southern Vietnam, with a focus on Ho Chi Minh City and the outlying Mekong Delta suburbs of Long An and Can Tho. Nam Long possesses nearly 500 hectares of land bank located in key cities and townships of Ho Chi Minh City, Can Tho, Long An and Da Nang.

ΗΟΛΙΛΜ

Hoa Lam Group is founded by a Vietnamese entrepreneur, Madam Lam. She initially ventured into the sandalwood business and motorcycles trading. Madam Lam achieved a major breakthrough when she won the exclusive rights to distribute Dealim motorbikes. Hoa Lam Motorbike Co. is the first private company to have a network of dealers and one of the first few which brought motorcycles in to the country, now one of the largest distributor in the country. She also cooperated with a US company to establish Vmicro, a micro electronic factory, and is behind the success of VietBank which underwent a restructuring exercise. Madam Lam is also involved in real estate development in Ho Chi Minh City.



Parkway is a leading healthcare group based in Singapore, operating 16 hospitals with more than 3,000 beds in Asia. Parkway's extensive network spans across Asia, Europe and the Middle East with Parkway Patient Assistance Centres (PPAC) in Bangladesh, Brunei, Cambodia, China, India, Indonesia, Malaysia, Mongolia, Myanmar, Pakistan, the Philippines, Russia, Saudi Arabia, Sri Lanka, Ukraine, United Arab Emirates and Vietnam. With a team of more than 1,200 accredited specialists covering 40 different specialties, Parkway is committed to its vision to be a global leader in value-based integrated healthcare.







Ireka Development Management Sdn. Bhd

12 Castle Street St. Helier, Jersey JE2 3RT Channel Islands T: +44 (0) 1534 847000 F: +44 (0) 1534 847001

www.aseanaproperties.com

Vietnam Office:	Malaysia Office:
Unit 4 &5, 10 th Floor, Vinamilk Tower	Level 18, Wisma Mont' Kiara
10 Tan Trao Street	No. 1, Jalan Kiara, Mont' Kiara
Tan, Phu Ward, District 7,	50480 Kuala Lumpur
Ho Chi Minh City	Malaysia
Vietnam	P: +603 6411 6388
P: +848 5411 1233	F: +603 6411 6383
F: +848 5411 1299	www.ireka.com.my

Voon Hon, Lai <u>voonhon.lai@ireka.com.my</u> Monica Lai <u>monica.lai@ireka.com.my</u> Chee Kian, Chan <u>cheekian.chan@ireka.com.my</u>

